# **1.3 Prescribing information**

**1.3.1 Product information for Health Professionals (For All Products subject to Medical Prescription)** 

# 1) NAME OF THE MEDICINAL PRODUCT:

(a) Proprietary name : AMPLIFY 625

Generic Name : Amoxicillin and Clavulanate Potassium Tablets USP 625 mg

(b) Strength :

Amoxicillin USP (As Trihydrate) eq. to Amoxicillin 500 mg Clavulanate Potassium USP eq. to Clavulanic Acid 125 mg

# (c) Pharmaceutical form

Oral Solid Dosage Form (Film Coated Tablets)

# 2) QUALITATIVE AND QUANTITATIVE COMPOSITION:

# **3) PHARMACEUTICAL FORM:**

Film coated tablet

White Coloured, elongated shaped, biconvex, film coated tablet having plain surface on both sides. The tablet should not be divided.

# 4) CLINICAL PARTICULARS:

# 4.1) THERAPEUTIC INDICATIONS:

AMPLIFY indicated for the treatment of the following infections in adults and children (see sections 4.2, 4.4 and 5.1):

- Acute bacterial sinusitis (adequately diagnosed)
- Acute otitis media
- Acute exacerbations of chronic bronchitis (adequately diagnosed)
- Community acquired pneumonia

• Cystitis

• Pyelonephritis

• Skin and soft tissue infections in particular cellulitis, animal bites, severe dental abscess with spreading cellulitis.

PHARMACEUTICAL MANUFACTURER & EXPORTERS

н

LAKHABAVAD, JAMNAGAR - 361 006 (INDIA)

ΤD

• Bone and joint infections, in particular osteomyelitis.

SPARSH

PLOT NO.1, SURVEY NO.

Consideration should be given to official guidance on the appropriate use of antibacterial agents.

#### 4.2) POSOLOGY AND METHOD OF ADMINISTRATION:

Doses are expressed throughout in terms of amoxicillin/clavulanic acid content except when doses are stated in terms of an individual component.

The dose of AMPLIFY that is selected to treat an individual infection should take into account:

- $\diamond$  The expected pathogens and their likely susceptibility to antibacterial agents (see section 4.4)
- $\diamond$  The severity and the site of the infection
- $\diamond$  The age, weight and renal function of the patient as shown below.

The use of alternative presentations of AMPLIFY (e.g. those that provide higher doses of amoxicillin and/or different ratios of amoxicillin to clavulanic acid) should be considered as necessary (see sections 4.4 and 5.1).

For adults and children  $\ge 40$  kg, this formulation of AMPLIFY provides a total daily dose of 1500 mg amoxicillin/375 mg clavulanic acid, when administered as recommended below.

For children < 40 kg, this formulation of AMPLIFY provides a maximum daily dose of 2400 mg amoxicillin/600 mg clavulanic acid, when administered as recommended below. If it is considered that a higher daily dose of amoxicillin is required, it is recommended that another preparation of AMPLIFY is selected in order to avoid administration of unnecessarily high daily doses of clavulanic acid (see sections 4.4 and 5.1).

The duration of therapy should be determined by the response of the patient. Some infections (e.g. osteomyelitis) require longer periods of treatment. Treatment should not be extended beyond 14 days without review (see section 4.4 regarding prolonged therapy).

#### Adults and children $\geq 40 \text{ kg}$

One 500 mg/125 mg dose taken three times a day.

Children < 40 kg

20 mg/5 mg/kg/day to 60 mg/15 mg/kg/day given in three divided doses.

Children may be treated with AMPLIFY tablets, suspensions or paediatric sachets.

As the tablets cannot be divided, children weighing less than 25 kg must not be treated with AMPLIFY tablets.

As the tablets cannot be divided, children weighing less than 25 kg must not be treated with

BIO-

**RSH** 

PHARMACEUTICAL MANUFACTURER & EXPORTERS NO.1, SURVEY NO. 242/243/244, LAKHABAVAD, JAMNAGAR – 361 006 (INDIA)

AMPLIFY tablets.

The table below presents the received dose (mg/kg body weight) in children weighing 25 kg to 40 kg upon administering a single 500/125 mg tablet.

н

Body weight [kg]	40	35	30	25	Single dose recommended [mg/kg body weight] (see above)
Amoxicillin [mg/kg body weight] per single dose (1 film-coated tablet)	12.5	14.3	16.7	20.0	6.67 – 20
Clavulanic acid [mg/kg body weight] per single dose (1 film-coated tablet)	3.1	3.6	4.2	5.0	1.67 - 5

Children aged 6 years and below or weighing less than 25 kg should preferably be treated with AMPLIFY suspension or paediatric sachets.

No clinical data are available on doses of AMPLIFY 4:1 formulations higher than 40 mg/10 mg/kg

per day in children under 2 years.

**Elderly** 

No dose adjustment is considered necessary

Renal impairment

Dose adjustments are based on the maximum recommended level of amoxicillin.

No adjustment in dose is required in patients with creatinine clearance (CrCl) greater than 30 ml/min.

Adults and children  $\geq$  40 kg

CrCl: 10-30 ml/min	500 mg/125 mg twice daily
CrCl < 10 ml /min	500 mg/125 mg once daily
	500 mg/125 mg every 24 hours, plus 500 mg/125 mg during dialysis, to be
Haemodialysis	repeated at the end of dialysis (as serum concentrations of both amoxicillin
	and clavulanic acid are decreased)

Children < 40 kg

CrCl: 10-30 ml/min	15 mg/3.75 mg/kg twice daily (maximum 500 mg/125 mg twice daily).
CrCl < 10 ml /min	15 mg/3.75 mg/kg as a single daily dose (maximum 500 mg/125 mg).
	15 mg/3.75 mg/kg per day once daily.
Haemodialysis	Prior to haemodialysis 15 mg/3.75 mg/kg. In order to restore circulating drug levels, 15 mg/3.75 mg per kg should be administered after haemodialysis.
<b>II</b> (* * * * /	

#### Hepatic impairment

Dose with caution and monitor hepatic function at regular intervals (see sections 4.3 and 4.4).

PHARMACEUTICAL MANUFACTURER & EXPORTERS PLOT NO.1, SURVEY NO. 242/243/244, LAKHABAVAD, JAMNAGAR – 361 006 (INDIA) METHOD OF ADMINISTRATION: AMPLIFY is for oral use.

н

AMPLIFY should be administered with a meal to minimise potential gastrointestinal intolerance.

#### 4.3) CONTRAINDICATION:

SPARSH

Hypersensitivity to the active substances, to any of the penicillins or to any of the excipients listed in section 6.1.

History of a severe immediate hypersensitivity reaction (e.g. anaphylaxis) to another beta-lactam agent (e.g. a cephalosporin, carbapenem or monobactam).

History of jaundice/hepatic impairment due to amoxicillin/clavulanic acid (see section 4.8).

#### 4.4) SPECIAL WARNINGS AND PRECAUTIONS FOR USE:

Before initiating therapy with amoxicillin/clavulanic acid, careful enquiry should be made concerning previous hypersensitivity reactions to penicillins, cephalosporins or other beta-lactam agents (see sections 4.3 and 4.8).

Serious and occasionally fatal hypersensitivity reactions (including anaphylactoid and severe cutaneous adverse reactions) have been reported in patients on penicillin therapy. These reactions are more likely to occur in individuals with a history of penicillin hypersensitivity and in atopic individuals. If an allergic reaction occurs, amoxicillin/clavulanic acid therapy must be discontinued and appropriate alternative therapy instituted.

In the case that an infection is proven to be due to an amoxicillin-susceptible organisms(s) then consideration should be given to switching from amoxicillin/clavulanic acid to amoxicillin in accordance with official guidance.

This presentation of AMPLIFY is not suitable for use when there is a high risk that the presumptive pathogens have reduced susceptibility or resistance to beta-lactam agents that is not mediated by beta-lactamases susceptible to inhibition by clavulanic acid. This presentation should not be used to treat penicillin-resistant *S. pneumoniae*.

Convulsions may occur in patients with impaired renal function or in those receiving high doses (see section 4.8).

Amoxicillin/clavulanic acid should be avoided if infectious mononucleosis is suspected since the occurrence of a morbilliform rash has been associated with this condition following the use of amoxicillin.

Concomitant use of allopurinol during treatment with amoxicillin can increase the likelihood of allergic skin reactions.

Prolonged use may occasionally result in overgrowth of non-susceptible organisms.

The occurrence at the treatment initiation of a feverish generalised erythema associated with pustula

PHARMACEUTICAL MANUFACTURER & EXPORTERS PLOT NO.1, SURVEY NO. 242/243/244, LAKHABAVAD, JAMNAGAR – 361 006 (INDIA) may be a symptom of acute generalised exanthemous pustulosis (AGEP) (see section 4.8). This reaction requires AMPLIFY discontinuation and contraindicates any subsequent administration of amoxicillin.

н

ΙΤΟ

SPAR

S H

Amoxicillin/clavulanic acid should be used with caution in patients with evidence of hepatic impairment (see sections 4.2, 4.3 and 4.8).

Hepatic events have been reported predominantly in males and elderly patients and may be associated with prolonged treatment. These events have been very rarely reported in children. In all populations, signs and symptoms usually occur during or shortly after treatment but in some cases may not become apparent until several weeks after treatment has ceased. These are usually reversible. Hepatic events may be severe and, in extremely rare circumstances deaths have been reported. These have almost always occurred in patients with serious underlying disease or taking concomitant medications known to have the potential for hepatic effects (see section 4.8).

Antibiotic-associated colitis has been reported with nearly all antibacterial agents including amoxicillin and may range in severity from mild to life threatening (see section 4.8). Therefore, it is important to consider this diagnosis in patients who present with diarrhoea during or subsequent to the administration of antibiotics. Should antibiotic-associated any colitis occur. amoxicillin/clavulanic acid should immediately be discontinued, a physician be consulted and an appropriate therapy initiated. Anti-peristaltic medicinal products are contraindicated in this situation. Periodic assessment of organ system functions, including renal, hepatic and haematopoietic function is advisable during prolonged therapy.

Prolongation of prothrombin time has been reported rarely in patients receiving amoxicillin/clavulanic acid. Appropriate monitoring should be undertaken when anticoagulants are prescribed concomitantly. Adjustments in the dose of oral anticoagulants may be necessary to maintain the desired level of anticoagulation (see sections 4.5 and 4.8).

In patients with renal impairment, the dose should be adjusted according to the degree of impairment (see section 4.2).

In patients with reduced urine output, crystalluria has been observed very rarely, predominantly with parenteral therapy. During the administration of high doses of amoxicillin, it is advisable to maintain adequate fluid intake and urinary output in order to reduce the possibility of amoxicillin crystalluria. In patients with bladder catheters, a regular check of patency should be maintained (see section 4.9).

During treatment with amoxicillin, enzymatic glucose oxidase methods should be used whenever testing for the presence of glucose in urine because false positive results may occur with non-enzymatic methods.

The presence of clavulanic acid in AMPLIFY may cause a non-specific binding of IgG and

PHARMACEUTICAL MANUFACTURER & EXPORTERS <u>PLOT NO.1, SURVEY NO. 242/243/244, LAKHABAVAD, JAMNAGAR – 361 006 (INDIA)</u> albumin by red cell membranes leading to a false positive Coombs test.

СН

T.LTD

There have been reports of positive test results using the Bio-Rad Laboratories Platelia *Aspergillus* EIA test in patients receiving amoxicillin/clavulanic acid who were subsequently found to be free of *Aspergillus* infection. Cross-reactions with non-*Aspergillus* polysaccharides and polyfuranoses with Bio-Rad Laboratories Platelia *Aspergillus* EIA test have been reported. Therefore, positive test results in patients receiving amoxicillin/clavulanic acid should be interpreted cautiously and confirmed by other diagnostic methods.

# 4.5) INTERACTION WITH OTHER MEDICINAL PRODUCTS AND OTHER FORMS OF INTERACTION

#### Oral anticoagulants

SPARSH

Oral anticoagulants and penicillin antibiotics have been widely used in practice without reports of interaction. However, in the literature there are cases of increased international normalised ratio in patients maintained on acenocoumarol or warfarin and prescribed a course of amoxicillin. If co-administration is necessary, the prothrombin time or international normalised ratio should be carefully monitored with the addition or withdrawal of amoxicillin. Moreover, adjustments in the dose of oral anticoagulants may be necessary (see sections 4.4 and 4.8).

#### Methotrexate

Penicillins may reduce the excretion of methotrexate causing a potential increase in toxicity.

#### Probenecid

Concomitant use of probenecid is not recommended. Probenecid decreases the renal tubular secretion of amoxicillin. Concomitant use of probenecid may result in increased and prolonged blood levels of amoxicillin but not of clavulanic acid.

#### Mycophenolate mofetil

In patients receiving mycophenolate mofetil, reduction in pre-dose concentration of the active metabolite mycophenolic acid (MPA) of approximately 50% has been reported following commencement of oral amoxicillin plus clavulanic acid. The change in pre-dose level may not accurately represent changes in overall MPA exposure. Therefore, a change in the dose of mycophenolate mofetil should not normally be necessary in the absence of clinical evidence of graft dysfunction. However, close clinical monitoring should be performed during the combination and shortly after antibiotic treatment.

#### 4.6) PREGNANCY AND LACTATION:

#### Pregnancy

Animal studies do not indicate direct or indirect harmful effects with respect to pregnancy,

PHARMACEUTICAL MANUFACTURER & EXPORTERS PLOT NO.1, SURVEY NO. 242/243/244, LAKHABAVAD, JAMNAGAR – 361 006 (INDIA) embryonal/foetal development, parturition or postnatal development (see section 5.3). Limited data on the use of amoxicillin/clavulanic acid during pregnancy in humans do not indicate an increased risk of congenital malformations. In a single study in women with preterm, premature rupture of the foetal membrane it was reported that prophylactic treatment with amoxicillin/clavulanic acid may be associated with an increased risk of necrotising enterocolitis in neonates. Use should be avoided during pregnancy, unless considered essential by the physician.

СН

#### Breastfeeding

Both substances are excreted into breast milk (nothing is known of the effects of clavulanic acid on the breast-fed infant). Consequently, diarrhoea and fungus infection of the mucous membranes are possible in the breast-fed infant, so that breast-feeding might have to be discontinued. The possibility of sensitisation should be taken into account. Amoxicillin/clavulanic acid should only be used during breast-feeding after benefit/risk assessment by the physician in charge.

# 4.7) EFFECTS ON ABILITY TO DRIVE AND USE MACHINES:

No studies on the effects on the ability to drive and use machines have been performed. However, undesirable effects may occur (e.g. allergic reactions, dizziness, convulsions), which may influence the ability to drive and use machines (see section 4.8).

# 4.8) UNDESIRABLE EFFECTS:

SPARSH

The most commonly reported adverse drug reactions (ADRs) are diarrhoea, nausea and vomiting. The ADRs derived from clinical studies and post-marketing surveillance with AMPLIFY, sorted by MedDRA System Organ Class are listed below.

The following terminologies have been used in order to classify the occurrence of undesirable effects.

Very common ( $\geq 1/10$ )

Common (≥1/100 to <1/10)

Uncommon (≥1/1,000 to <1/100)

Rare ( $\geq 1/10,000$  to < 1/1,000)

Very rare (<1/10,000)

Not known (cannot be estimated from the available data)

Infections and infestations	
Mucocutaneous candidosis	Common
Overgrowth of non-susceptible organisms	Not known
Blood and lymphatic system disorders	

# SPARSH BIO-TECH PVT.LTD.

PHARMACEUTICAL MANUFACTURER & EXPORTERS PLOT NO.1, SURVEY NO. 242/243/244, LAKHABAVAD, JAMNAGAR – 361 006 (INDIA)

Reversible leucopenia (including neutropenia)	Rare
Thrombocytopenia	Rare
Reversible agranulocytosis	Not known
Haemolytic anaemia	Not known
Prolongation of bleeding time and prothrombin time <sup>1</sup>	Not known
Immune system disorders <sup>10</sup>	
Angioneurotic oedema	Not known
Anaphylaxis	Not known
Serum sickness-like syndrome	Not known
Hypersensitivity vasculitis	Not known
Nervous system disorders	
Dizziness	Uncommon
Headache	Uncommon
Reversible hyperactivity	Not known
Convulsions <sup>2</sup>	Not known
Aeseptic meningitis	Not known
Gastrointestinal disorders	
Diarrhoea	Very common
Nausea <sup>3</sup>	Common
Vomiting	Common
Indigestion	Uncommon
Antibiotic-associated colitis <sup>4</sup>	Not known
Black hairy tongue	Not known
Hepatobiliary disorders	
Rises in AST and/or ALT <sup>5</sup>	Uncommon
Hepatitis <sup>6</sup>	Not known
Cholestatic jaundice <sup>6</sup>	Not known
Skin and subcutaneous tissue disorders <sup>7</sup>	

# SPARSH BIO-TECH PVT.LTD. PHARMACEUTICAL MANUFACTURER & EXPORTERS

PLOT NO.1, SURVEY NO. 242/243/244, LAKHABAVAD, JAMNAGAR – 361 006 (INDIA)

Skin rash	Uncommon
Pruritus	Uncommon
Urticaria	Uncommon
Erythema multiforme	Rare
Stevens-Johnson syndrome	Not known
Toxic epidermal necrolysis	Not known
Bullous exfoliative-dermatitis	Not known
Acute generalised exanthemous pustulosis (AGEP) <sup>9</sup>	Not known
Drug reaction with eosinophilia and systemic symptoms (DRESS)	Not known
Renal and urinary disorders	
Interstitial nephritis	Not known
Crystalluria <sup>8</sup>	Not known

<sup>1</sup> See section 4.4

<sup>2</sup> See section 4.4

<sup>3</sup> Nausea is more often associated with higher oral doses. If gastrointestinal reactions are evident, they may be reduced by taking amoxicillin/clavulanic acid with a meal.

<sup>4</sup> Including pseudomembranous colitis and haemorrhagic colitis (see section 4.4)

<sup>5</sup> A moderate rise in AST and/or ALT has been noted in patients treated with beta-lactam class antibiotics, but the significance of these findings is unknown.

<sup>6</sup> These events have been noted with other penicillins and cephalosporins (see section 4.4).

<sup>7</sup> If any hypersensitivity dermatitis reaction occurs, treatment should be discontinued (see section 4.4).

<sup>8</sup> See section 4.9

<sup>9</sup> See section 4.4

<sup>10</sup> See sections 4.3 and 4.4

#### 4.9) OVERDOSE:

Symptoms and signs of overdose

Gastrointestinal symptoms and disturbance of the fluid and electrolyte balances may be evident. Amoxicillin crystalluria, in some cases leading to renal failure, has been observed (see section 4.4). Convulsions may occur in patients with impaired renal function or in those receiving high doses. Amoxicillin has been reported to precipitate in bladder catheters, predominantly after intravenous administration of large doses. A regular check of patency should be maintained (see section 4.4).

PHARMACE TURER & EXPORTERS PLOT NO.1. SURVEY NO. 242/243/244 LAKHABAVAD, JAMNAGAR - 361 006 (INDIA)

н

Treatment of intoxication

Gastrointestinal symptoms may be treated symptomatically, with attention to the water/electrolyte balance.

Amoxicillin/clavulanic acid can be removed from the circulation by haemodialysis.

# **5) PHARMACOLOGICAL PROPERTIES**

RSH

# **5.1) PHARMACODYNAMIC PROPERTIES**

Pharmacotherapeutic group: Combinations of penicillins, incl. beta-lactamase inhibitors; ATC code: J01CR02.

#### Mechanism of action

Amoxicillin is a semisynthetic penicillin (beta-lactam antibiotic) that inhibits one or more enzymes (often referred to as penicillin-binding proteins, PBPs) in the biosynthetic pathway of bacterial peptidoglycan, which is an integral structural component of the bacterial cell wall. Inhibition of peptidoglycan synthesis leads to weakening of the cell wall, which is usually followed by cell lysis and death.

Amoxicillin is susceptible to degradation by beta-lactamases produced by resistant bacteria and therefore the spectrum of activity of amoxicillin alone does not include organisms which produce these enzymes.

Clavulanic acid is a beta-lactam structurally related to penicillins. It inactivates some betalactamase enzymes thereby preventing inactivation of amoxicillin. Clavulanic acid alone does not exert a clinically useful antibacterial effect.

Pharmacokinetic/pharmacodynamic relationship

The time above the minimum inhibitory concentration (T>MIC) is considered to be the major determinant of efficacy for amoxicillin.

Mechanisms of resistance

The two main mechanisms of resistance to amoxicillin/clavulanic acid are:

• Inactivation by those bacterial beta-lactamases that are not themselves inhibited by clavulanic acid, including class B, C and D.

• Alteration of PBPs, which reduce the affinity of the antibacterial agent for the target.

Impermeability of bacteria or efflux pump mechanisms may cause or contribute to bacterial resistance, particularly in Gram-negative bacteria.

#### Breakpoints

MIC breakpoints for amoxicillin/clavulanic acid are those of the European Committee on Antimicrobial Susceptibility Testing (EUCAST).

Organism	Susceptibility Breakpoints (µg/ml)
1	

	Susceptible	Intermediate	Resistant
Haemophilus influenzae <sup>1</sup>	≤1	-	> 1
Moraxella catarrhalis <sup>1</sup>	≤1	-	> 1
Staphylococcus aureus <sup>2</sup>	≤2	-	> 2
Coagulase-negative staphylococci <sup>2</sup>	≤ 0.25		> 0.25
Enterococcus <sup>1</sup>	≤4	8	> 8
Streptococcus A, B, C, G <sup>5</sup>	≤ 0.25	-	> 0.25
Streptococcus pneumoniae <sup>3</sup>	≤ 0.5	1-2	> 2
Enterobacteriaceae <sup>1,4</sup>	-	-	> 8
Gram-negative Anaerobes <sup>1</sup>	≤4	8	> 8
Gram-positive Anaerobes <sup>1</sup>	≤4	8	> 8
Non-species relate breakpoints <sup>1</sup>	$d \le 2$	4-8	> 8

BIO - TECH

DVT

L

Τn

<sup>1</sup> The reported values are for amoxicillin concentrations. For susceptibility testing purposes, the concentration of clavulanic acid is fixed at 2 mg/l.

<sup>2</sup> The reported values are oxacillin concentrations.

<sup>3</sup> Breakpoint values in the table are based on ampicillin breakpoints.

<sup>4</sup> The resistant breakpoint of R>8 mg/l ensures that all isolates with resistance mechanisms are reported resistant.

<sup>5</sup> Breakpoint values in the table are based on benzylpenicillin breakpoints.

The prevalence of resistance may vary geographically and with time for selected species, and local information on resistance is desirable, particularly when treating severe infections. As necessary, expert advice should be sought when the local prevalence of resistance is such that the utility of the agent in at least some types of infections is questionable.

Commonly susceptible species

Aerobic Gram-positive micro-organisms

Enterococcus faecalis

Gardnerella vaginalis

Staphylococcus aureus (methicillin-susceptible)£

Coagulase-negative staphylococci (methicillin-susceptible)

Streptococcus agalactiae

PLOT NO.1, SURVEY NO. 242/243/244, LAKHABAVAD, JAMNAGAR – 361 006 (INDIA)	
Streptococcus pyogenes and other beta-haemolytic streptococci	
Streptococcus viridans group	
Aerobic Gram-negative micro-organisms	
Capnocytophaga spp.	
Eikenella corrodens	
Haemophilus influenzae <sup>2</sup>	
Aoraxella catarrhalis	
Pasteurella multocida	
Anaerobic micro-organisms	
Bacteroides fragilis	
Fusobacterium nucleatum	
Prevotella spp.	
Species for which acquired resistance may be a problem	
Aerobic Gram-positive micro-organisms	
Enterococcus faecium \$	
Aerobic Gram-negative micro-organisms	
Escherichia coli	
Klebsiella oxytoca	
Klebsiella pneumoniae	
Proteus mirabilis	
Proteus vulgaris	
nherently resistant organisms	
Aerobic Gram-negative micro-organisms	
Acinetobacter sp.	
Citrobacter freundii	
Enterobacter sp.	
Legionella pneumophila	
Aorganella morganii	
Providencia spp.	
Pseudomonas sp.	
Serratia sp.	
Stenotrophomonas maltophilia	
Other micro-organisms	

PHARMACEUTICAL MANUFACTURER & EXPORTERS PLOT NO.1, SURVEY NO. 242/243/244, LAKHABAVAD, JAMNAGAR – 361 006 (INDIA)

н

Chlamydophila pneumoniae

ΡΔ

S

Chlamydophila psittaci

Coxiella burnetti

Mycoplasma pneumoniae

\$ Natural intermediate susceptibility in the absence of acquired mechanism of resistance.

£ All methicillin-resistant staphylococci are resistant to amoxicillin/clavulanic acid

<sup>1</sup>*Streptococcus pneumoniae* that are resistant to penicillin should not be treated with this presentation of amoxicillin/clavulanic acid (see sections 4.2 and 4.4).

<sup>2</sup> Strains with decreased susceptibility have been reported in some countries in the EU with a frequency higher than 10

# **5.2) PHARMACOKINETIC PROPERTIES**

#### Absorption

Amoxicillin and clavulanic acid, are fully dissociated in aqueous solution at physiological pH. Both components are rapidly and well absorbed by the oral route of administration. Following oral administration, amoxicillin and clavulanic acid are approximately 70% bioavailable. The plasma profiles of both components are similar and the time to peak plasma concentration ( $T_{max}$ ) in each case is approximately one hour.

The pharmacokinetic results for a study, in which amoxicillin/clavulanic acid (500 mg/125 mg tablets three times daily) was administered in the fasting state to groups of healthy volunteers are presented below.

Active substance(s)	Dose	C <sub>max</sub>	T <sub>max</sub> *	AUC (0-24h)	T 1/2
administered	(mg)	(µg/ml)	(h)	(µg.h/ml)	(h)
Amoxicillin	1				I
AMX/CA	500	7.19	1.5	53.5	1.15
500/125 mg	500	± 2.26	(1.0-2.5)	$\pm 8.87$	± 0.20
Clavulanic acid	1	I			
AMX/CA	105	2.40	1.5	15.72	0.98
500 mg/125 mg	125	± 0.83	(1.0-2.0)	± 3.86	± 0.12
AMX – amoxicillin,	CA – clav	ulanic acid			
* Median (range)					

PLOT NO.1, SURVEY NO. 242/243/244, LAKHABAVAD, JAMNAGAR – 361 006 (INDIA) Amoxicillin and clavulanic acid serum concentrations achieved with amoxicillin/clavulanic acid are similar to those produced by the oral administration of equivalent doses of amoxicillin or clavulanic acid alone.

PHARMACEUTICAL MANUFACTURER & EXPORTERS

ТD

S H

ΡΔR

#### Distribution

About 25% of total plasma clavulanic acid and 18% of total plasma amoxicillin is bound to protein. The apparent volume of distribution is around 0.3-0.4 l/kg for amoxicillin and around 0.2 l/kg for clavulanic acid.

Following intravenous administration, both amoxicillin and clavulanic acid have been found in gall bladder, abdominal tissue, skin, fat, muscle tissues, synovial and peritoneal fluids, bile and pus. Amoxicillin does not adequately distribute into the cerebrospinal fluid.

From animal studies there is no evidence for significant tissue retention of drug-derived material for either component. Amoxicillin, like most penicillins, can be detected in breast milk. Trace quantities of clavulanic acid can also be detected in breast milk (see section 4.6).

Both amoxicillin and clavulanic acid have been shown to cross the placental barrier (see section 4.6).

#### **Biotransformation**

Amoxicillin is partly excreted in the urine as the inactive penicilloic acid in quantities equivalent to up to 10 to 25% of the initial dose. Clavulanic acid is extensively metabolized in man and eliminated in urine and faeces, and as carbon dioxide in expired air.

#### **Elimination**

The major route of elimination for amoxicillin is via the kidney, whereas for clavulanic acid it is by both renal and non-renal mechanisms.

Amoxicillin/clavulanic acid has a mean elimination half-life of approximately one hour and a mean total clearance of approximately 25 l/h in healthy subjects. Approximately 60 to 70% of the amoxicillin and approximately 40 to 65% of the clavulanic acid are excreted unchanged in urine during the first 6 h after administration of single AMPLIFY 250 mg/125 mg or 500 mg/125 mg tablets. Various studies have found the urinary excretion to be 50-85% for amoxicillin and between 27-60% for clavulanic acid over a 24 hour period. In the case of clavulanic acid, the largest amount of drug is excreted during the first 2 hours after administration.

Concomitant use of probenecid delays amoxicillin excretion but does not delay renal excretion of clavulanic acid (see section 4.5).

# Age

The elimination half-life of amoxicillin is similar for children aged around 3 months to 2 years and older children and adults. For very young children (including preterm newborns) in the first week of life the interval of administration should not exceed twice daily administration due to immaturity of

PHARMACEUTICAL MANUFACTURER & EXPORTERS PLOT NO.1, SURVEY NO. 242/243/244, LAKHABAVAD, JAMNAGAR – 361 006 (INDIA) the renal pathway of elimination. Because elderly patients are more likely to have decreased renal function, care should be taken in dose selection, and it may be useful to monitor renal function. Gender

н

LTD.

Following oral administration of amoxicillin/clavulanic acid to healthy males and female subjects, gender has no significant impact on the pharmacokinetics of either amoxicillin or clavulanic acid.

# Renal impairment

The total serum clearance of amoxicillin/clavulanic acid decreases proportionately with decreasing renal function. The reduction in drug clearance is more pronounced for amoxicillin than for clavulanic acid, as a higher proportion of amoxicillin is excreted *via* the renal route. Doses in renal impairment must therefore prevent undue accumulation of amoxicillin while maintaining adequate levels of clavulanic acid (see section 4.2).

# Hepatic impairment

Hepatically impaired patients should be dosed with caution and hepatic function monitored at regular intervals.

# 5.3) PRECLINICAL SAFETY DATA

PARSH

Non-clinical data reveal no special hazard for humans based on studies of safety pharmacology, genotoxicity and toxicity to reproduction.

Repeat dose toxicity studies performed in dogs with amoxicillin/clavulanic acid demonstrate gastric irritancy and vomiting, and discoloured tongue.

Carcinogenicity studies have not been conducted with amoxicillin/clavulanic acid.

# 6) PHARMACEUTICAL PARTICULARS:

# 6.1) LIST OF EXCIPIENTS

Each tablet contains:

# **Core Tablet :**

- 1. Microcrystalline Cellulose
- 2. Sodium Starch Glycolate
- 3. Croscarmellose Sodium
- 4. Dibasic Calcium Phosphate (Anhydrous)
- 5. Magnesium Stearate

# **Coated Tablet :**

- 6. Coating Premix White
- 7. Ethyl Cellulose
- 8. Diethyl phthalate



9. Isopropyl alcohol

**10.** Dichloromethane

# **6.2) INCOMPATIBILITIES:**

Not Applicable

# 6.3) SHELF-LIFE :

2 Years

# 6.4) SPECIAL PRECAUTION FOR STORAGE:

#### Storage condition:

Store in a cool, dry place below 30° C. Protect from light. Keep all Medicines out of reach of children.

# 6.5) NATURE AND CONTENTS OF CONTAINER:

2 Alu-Alu Blisters of 7 Tablets packed in an aluminum pouch with silica gel, which is further packed in a Carton with leaflet.

# 6.5) SPECIAL PRECAUTIONS FOR DISPOSAL AND OTHER HANDLING :

No special requirements. Any unused product or waste material should be disposed of in accordance with local requirements.

# 7) APPLICANT

# SAI SAGAR PHARMA LIMITED

2, KAARA STREET, OFF OSOLO WAY, AJAO ESTATE, ISOLO, LAGOS

# 8) FDA APPLICATION NUMBER

-----

# Nigeria

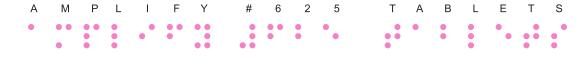
Blister

Total Width : 256 mm



Foild Width : 256 mm Bister Size : 123 x 85 mm Repeat Length : 55 mm Colour : Pantone 548 C, Black Thickness : 0.04

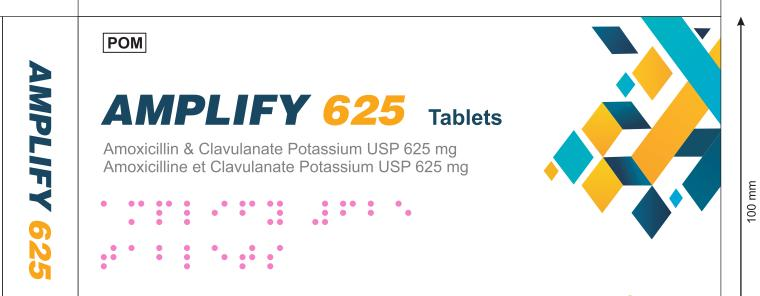
Colours Cyan Magenta Yellow Black Brand Name Braille (4 Colour)	Product: AMPLIFY 625 TABLETSSite: Sparsh Bio-Tech Pvt. Ltd.Size: L = 170 MM, W = 20 MM, H = 100 MMColor: 4 ColourStyle: Carton (RTI)PACK: 2 x 7 Tablets (With Pouch)Buyer: Sai Sagar Pharma Ltd., Nigeria	Artwork initiated by : <b>Payal Vyas</b> Date :	Shree Salespack Pvt. Ltd.
Specifications: 320 gsm FBB Bo Brand Name B		ERP Code :	



Nigeria With Pouch

AMPLIFY 625 Tablets	Dosage : As directed by the physician.Storage : Store below 30°C, protected from light & moisture.Keep all medicines out of sight & reach of children.Composition:Chaque comprimé pelliculé contient :Chaque comprimé pelliculé contient :Chaque comprimé pelliculé contient :Chaque composition:Composition:Composition:Composition:Composition:Composition:Composition:Composition:Composition:Composition:Content à MoxicillineCouleur:Couleur:Dovide de Titane USPCouleur:Couleur:Couleur:Dixyde de Titane USPCouleur:Conserver à moins de 30 ° C,à l'abri de la lumière et de l'humidité.à l'abri de la lumière et de l'humidité.Berdez tous les médicaments hors de la vue et deGardez tous les médicaments hors de la vue et deBardez tous les médicaments hors de la vue et deBardez tous les médicaments hors de la vue et deBardez tous les médicaments hors de la vue et deBardez tous les médicaments hors de la vue et deBardez tous les médicaments hors de la vue et deBardez tous les médicaments hors de la vue et deBardez tous les médicaments hors de la vue et deBardez tous les médicaments hors de la vue et deBardez tous les médicaments hors de la vue et deBardez tous les médicaments hors de la vue et deBardez tous les médicaments hors de la vue et deBardez tous les médicament	MAFDAC Reg. No.: Area for a for a for a contact a for a for a contact a con
AMF	Composition: Each film coated tablet contains : Amoxicillin USP (As Trihydrate) equivalent to Amoxicillin	Batch No. : Mfg. Date : Exp. Date : Zd barcode & batch details Exp. Date :

# AMPLIFY 625 Tablets






170 mm

Check List	Check by QA Officer	Check by QC	Check by Packing / Purchase	Check by QA
Dimension:				
Colours:				
Brand Name/ Generic Name:				
Other Text Matter as per RA guideline:				
Mfg. Lic. / Code No.:				
ERP Code:				
Unvarnished area for Batch Detail/2D Barcode:				
Name:		Mr. Bhavesh Hingu	Mr. Haresh Maru	Mr. Ravi Sinojia
Sign :				

#### 220 mm

# Nigeria



100 x 170 mm - Center Seal Pouch. Top & Bottom bothside Open